

# PRODUCT CATALOGUE





## For Orders: sales@brawnsecurity.com 1.888.887.8212

Guide to all Products



Page

34-35

#### FIRE & BURGLARY SAFES FB & HS SERIES ..... 4-5 FIRE & BURGLARY SAFES BFB SERIES 6 FIRE RESISTANT SAFES (1 HOUR)..... 7-8 FIRE RESISTANT SAFES (2 HOUR)..... 9-10 FIRE-PROOF FILING CABINETS 11 DEPOSITORY SAFES ..... 12 CASH DEPOSITORY SAFES ..... 13-14 B-RATED SECURITY SAFES ..... 15 BRAWN UL TL-30 SAFES..... 16 UNDER COUNTER SAFES..... 17 IN-FLOOR SAFES..... 20 HOTEL SAFES..... 21 SECURITY SAFES ..... 22 GUN SAFES ..... 23-24 KEY CONTROL 25-28 SHELVING ..... 29 CASH BOXES. 30 BRAWN PADLOCKS 31-32 KEY TAGS & LED LIGHTS..... 32 KEY BLANKS 33

SECURAM SAFE LOCK SYSTEMS.....



## FIRE & BURGLARY

The Brawn® VULCAN SERIES offers an ingenious design offering all the security features of a Burglar Safe and the peace of mind achieved with a fire safe

#### Fire & Burglary FB Series Common Features

- 3-3/4" Thick door consisting of 1/4", and two 1/8" thick steel plates with 2" of fire insulation •
- 2" Thick body consisting of 1/8" thick, inner and outer steel plates with 1-3/4" of fire insulation
- One recessed bolt down hole with cover and Bolt down hardware included •
- Tempered glass relocking and spring loaded devices •
- Heavy duty solid steel block ball bearing hinges
- Class 350 degree, 105 minutes fire MFG label .
- In tumescent door seal when exposed to high temperature expands to as much as 8 times its thickness •
- 3 mm V shape harden Anti-drill steel plate to protect side punch attack to the bolt works
- Supplied with UL Group II combination or electronic lock .
- Comes standard with your choice of Securam Electronic lock or Dial Combination Lock

#### HS-2214

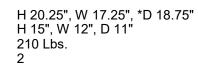
Many of the same features as the FB series, however because of its compact size the bolt works are smaller and there is no glass relocker

H 22", W 14", \*D 16" H 17", W 10", D 10.7" Outside Inside Shelf 2 (Adjustable) Weight 160 Lbs. \*(Add 2" for handle & lock)

\$1449.99



Inside



#### \$1899.99

FB-2017





#### FB-2221

Outside Inside Weight Shelf

H 22.5", W 21.7", \*D 21.7" H 17.3", W 16.5", D 14" 285 Lbs. 2

\*Add 2" for handle & dial lock

#### \$2299.99





FB-2621

\$2599.99

Outside Inside Weight











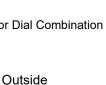
HSL-1422

H 14", W 22", \*D 16" Outside Inside H 9". W 19". D 10.7" 160 Lbs. Weight Shelf 1 \*(Add 2" for handle & lock)

\$1449.99







RSC



## FIRE & BURGLARY

Brawn® offers an ingenious design offering all the security features of a Burglar Safe and the peace of mind achieved with a fire safe



#### FB-3421

H 34", W 21.7", \*D 21.7" H 28.5", W 16, D 13.5" 518 Lbs. 2

\*Add 2" for handle & dial lock

\$2899.99

FB-4021





Outside Inside Weight Shelf

Outside Inside Weight

Shelf

H 40", W 21.7", \*D 21.7" H 35.2", W 16, D 14.8" 628 Lbs. 3 \*Add 2" for handle & dial lock

\$3099.99

#### FB-4525

H 45.5", W 25.5", \*D 27.5" H 40.25", W 20", D 23.5" 776 Lbs. Δ

\*Add 2" for handle & dial lock

\$3699.99

## Custom interior upgrade available for models FB-3421 & FB-4021

\$575.00

\$775.00

#### \$699.99

#### FB-3421 (CUSTOM)



**Custom Safe Features:** 

- Faux Leather Interior
- **Tempered Glass Shelves**
- Door Mounted key rack
- Motion Activated LED Light



FB-4021 (CUSTOM)

\*shown with optional watch winder & jewellery drawer

\$525.00

\$750.00

Watch Winder add on: For FB-3421 & FB-4021 For FB-4525



Jewelley Drawer add on: For FB-3421 & FB-4021 For FB-4525





L \*12", W 15.5", H 4.5 \*includes handle

Outside Inside Weight Shelf

5



## FIRE & BURGLARY SAFES





C = Changeable Combination Lock

E = Electronic Lock

#### **BFB SERIES COMMON FEATURES**

- Two hour fire protection and premium security
- Composite construction: 2.2" thick door & 3" thick body
- Independent glass plate relocking device for BFB-685+
- 1.26" diameter active bolts work in three directions
- Predrilled anchor hole with hardware included
- Comes standard with your choice of Securam Electronic lock or Dial Combination lock

Outside Inside Shelf Moving Front Bolts Top / Bottom Moving Bolts Weight



#### <u>BFB-450</u>

H 17.7", W 20", \*D 20.25" H 11.6", W 14", D 13" 1 (Adjustable) 2 -/-235 Lbs. \*Add 2" for handle & lock

\$1449.99

Outside Inside Shelf Moving Front Bolts Top / Bottom Moving Bolts Weight H 33.3", W 21", \*D 22.7" H 27.3", W 15", D 15.3" 2 (Adjustable) 3 1/1 385 Lbs. \*Add 2" for handle & lock

#### \$2098.99





Outside Inside Shelf Moving Front Bolts Top / Bottom Moving Bolts Weight H 27", W 21", \*D 20.25" H 21", W 15", D 13" 2 (Adjustable) 3 1/1 305 Lbs. \*Add 2" for handle & lock

\$1899.99

**BFB-685** 

Outside

Moving Front Bolts

Top / Bottom Moving Bolts

Inside

Shelf

Weight









#### BFB-1054

H 41.5", W 28", \*D 29" H 35.5", W 22", D 27.5" 2 (Adjustable) 4 1/1 750 Lbs. \*Add 2" for handle & lock

\$2798.99





## <u>BFB-845</u>



## FIRE RESISTANT SAFES



UL Class 350 1-Hour Fire-rating - 1700°

Average House Fire - 1200°

Paper chars - 450° Interior of Safe - 350°

\*When the safe is exposed to external temperatures of over 1700°, the internal temperature will not exceed 350° for at least 1 hour

## **310 SERIES**

Outside	H 12.1", W 16.5", *D 14"
Inside	H 8", W 12.4", D 9.3"
Weight	83 Lbs.
Tray	1
	*Add 2" for dial lock . One bolt-down hole



## **360 SERIES**

Outside Inside Weight Tray

H 14.2", W 19.3", \*D 16.7" H 9.3", W 15", D 12.3" 126 Lbs. 1 \*Add 2" for dial lock. One bolt-down hole

#### Combination Lock & 3 Spindle Handle

**BS-D360** 







## 619-HOUR FIRE RESISTANT SAFES



## **500 SERIES**

Outside	H 19.4", W 13.8", *D 16.7"
Inside	H 15", W 9.3", D 12.1"
Weight	124Lbs.
Tray / Shelf	1/1
*Add 2" for dia	llock
One bolt-down hole	

## **530 SERIES**

Outside Inside Weight Tray / Shelf \*Add 2" for dial lock One bolt-down hole

H 20.7", W 17.2", \*D 17.3" H 16.5", W 12.5", D 12.5" 139 Lbs. 1/1

**Changeable Combination** 



New in stock!

\$369.99

Combination Lock & 3 Spindle Handle **BS-D500** 

\$399.99

**BS-K500** 



**Digital Lock & Thumb Turn** 

**BS-T500** 

\$449.99







## 27 - HOUR FIRE RESISTANT SAFES



				m
610 SERIES		75	0 SERIES	
Outside         H 21.75", W 19.7", *D 1           Inside         H 16.2", W 14.2", D 12.           Weight         176 Lbs.           Tray / Shelf         1/1	18.5" .2"	Outside Inside Weight Drawer / Shelf *Add 2" for ha	H 27.25", W 20.9' H 21.60", W 15.3' 297 Lbs. 1/1 andle	', *D 20" ', D 13.6"
Combination w/Key Lock	BS-C610	Combination w/Key	Lock	BS-C750
\$699 •••••••••••••••••••••••••••••••••••	9.99			\$899.99 <u></u>
Digital w/Key Lock	<u>BS-T610</u>	Digital w/Key Lock		<u>BS-T750</u>
	99.99			\$899.99
670 SERIES		88	0 SERIES	
Outside         H 24", W 19.7", *D 18.3           Inside         H 18.5", W 14.2", D 12           Weight         205 Lbs.           Drawer / Shelf         1/1           *Add 2" for handle		Outside Inside Weight Drawer / Shelf *Add 2" for ha	H 32", W 23.2", *[ H 26.2", W 17.5", 374 Lbs. 1/1 andle	D 20" D 13.6"
Combination w/Key Lock B	<u>S-C670</u>	Combination w/Key I	Lock	BS-C880
	799.99			\$1399.99 •••••••••••••••••••••••••••••••••
Digital w/Key Lock B	<u>S-T670</u>	Digital w/Key Lock		BS-T880
\$7	99.99		\$	1399.99



# 27 - HOUR FIRE RESISTANT SAFES



Combination & Key Lock BS-C1000	Combination & Key Lock BS-C1700
Outside         H 36.6", W 23.6", *D 20.75"           Inside         H 30.5", W 17.6", D 14.2"           Weight         440 Lbs.           Drawer / Shelf         1/2           *Add 2" for handle & dial lock	Outside         H 63.6", W 31.5", *D 24.75"           Inside         H 56.9", W 24.8", D 18.1"           Weight         1,034 Lbs.           Drawer / Shelf         1/3           *Add 2" for handle & dial lock
Image: Strand	<image/>
Combination & Key Lock       BS-C1400	Combination & Key Lock         BS-C1750           Outside         H 67.5", W 45.3", *D 25"           Inside         H 56.9", W 38.6", D 18.1"           Weight         1,650 Lbs.           Drawer / Shelf         2/3           *Add 2" for handle & dial lock         \$4999.99
Combination & Key Lock       BS-C1400         Outside       H 51.8", W 27.6", *D 24.75"         Inside       H 45.25", W 20.9", D 18.1"         Weight       704 Lbs.         Drawer / Shelf       1/3         *Add 2" for handle & dial lock       \$2399.99         Image: Strength of the strengt of the strength of the strength of the st	<image/>



## FIRE-PROOF FILING CABINETS



#### **Common Features:**

- Heavy duty drawer suspension slides work smoothly, capable of up to 50 kg loads
- One changeable dial or electronic locks all drawers, separate key lock on each drawer
- The safe has passed 2-hour heating endurance test, drop test and reheating test under the fire proof inspection provisions
- 1.6mm steel plate thickness coated with antirust primer

#### C= Changeable dial combination

#### T= Securam electronic lock

#### BIF-200C/200T

2-drawer filing cabinet						
Outside	H 30.3", W 21.25", D 26.8"					
Weight	372 Lbs.					
Drawer size	H 11.3", W 15.3", D 20.5"					

\$1799.99



BIF-200

#### BIF-300C/300T

<ul> <li>3-drawer filing cabir</li> </ul>	net
Outside	H 44.25", W 21.25", D 26.8"
Weight	537 Lbs.
Drawer size	H 11.3", W 15.3", D 20.5"

\$1999.99





Legal Size Drawer

BIF-300

#### BIF-400C / 400T

4-drawer filing cabinet							
Outside	H 58.25", W 21.25", D 26.8"						
Weight	700 Lbs.						
Drawer size	H 11.3", W 15.3", D 20.5"						

\$2699.99



## **DEPOSITORY SAFES**

#### **Common Features**

- 1/2" thick A36 solid steel plate door, recessed for maximum protection •
- Formed "B" rate steel plate body •
- Bolt down holes
- Add 2" for handle & dial lock
- B series and FL series available with dial combination or electronic keypad

Outside Inside Weight Deposit H 14.25", W 14.25", \*D 14" H 13.5", W 13.5", D 11.3" 88 Lbs. H 0.5", W 5.9"





**B 2020S** 

\$1399.99

FL 1615

\$859.99

Outside H 20.5", W 20.5", \*D 20" Inside (Top) H 8.8", W 19", D 16" Inside (Bottom) H 11", W 19.5, D 17" Inside (Top) Weight 215 Lbs. Shelf 1 H 0.8", W 4.3" Deposit



- 3 mm body, 12 mm door and 6 mm deposit . drawer
- Full length dead bar

Deposit

- Spring loaded relocking device
- 2-1.25" Dial chrome plated live locking bolts

H 3.8", W 10.8"

Available in dial, digital or key lock Outside H 16", W 15", D 14" Inside H 6.3", W 14.5", D 11.3" Weight 77 Lbs.

FL 2014 \$899.99

- 6 mm body, 12 mm door and 6 mm deposit drawer
- Full length dead bar
- Spring loaded relocking device
- 3-1.25" Dial chrome plated live locking bolts
- Available in dial and digital lock 4

Outside	H 20", W 14", *D 1
Inside	H 11", W 13", D 10
Weight	143 Lbs.
Deposit	H 5.5", W 11"
*Add 2" for han	dle & dial lock 🧉 🧉
(Our most popul	lar deposit safe)





<u>Dial / Digital</u>		FL 2714
Outside Inside Weight Deposit Shelf *Add 2" for han <b>Without inner</b>	H 27", W 14", *D 14.5" H 17.5", W 13.8", D 11" 130 Lbs. H 4", W 11.5" 1 (Adjustable) dle & dial lock <b>r compartment</b>	\$1199.99





FL 2714-IC \$1299.99

Outside	H 27", W 14", *D 14"
Inside Top	H 9.25", W 13.8", D 9.5"
Inside Bottom	H 10.5",W 13.5", D 11.5"
Weight	141 Lbs.
Deposit	H 4", W 11.5"
*Add 2" for hand	le & dial lock
With inner con	npartment







## CASH DEPOSITORY SAFES

FL 2720



#### FL 4019-IC

\$2499.99

\$1399.99 H 27", W 19", \*D 22" H 17.5", W 18.5", D 18.8" 207 Lbs. 1 (Adjustable) H 4.5", W 16.5" \*Add 2" for handle and dial lock

Outside

Inside

Weight

Deposit

Shelf



FL 2720-IC

FL 3016-IC

Outside Inside (Top) Inside (Bottom) Weight Deposit

\$1499.99 H 27", W 19", \*D 22" H 15", W 18.5", D 17" H 11.25", W 18.5", D 20.75" 238 Lbs. H 2.5", W 15.8" \*Add 2" for handle & dial Lock With inner compartment





Outside Inside (Top) Inside (Bottom) Weight Shelf Deposit

H 30", W 16", \*D 19" \$1599.9 H 12", W 15.5", D 13.5" H 16.3", W 15.5", D 14" 252 Lbs. 1 (Adjustable) H 3.5", W 13.5" \*Add 2" for handle and dial lock With inner compartment



Outside Inside (Top) Inside (Bottom) Weight Shelf Deposit

H 40", W 19", \*D 22" H 16", W 18.5", D 18" H 23.5", W 18.5", D 19" 372 Lbs. 2 (Adjustable) H 4", W 15.5" \*Add 2" for handle & dial Lock



With inner compartment

FL 3414

Outside Inside (Top) Inside (Bottom) Weight Deposit

\$1699.99 H 34", W 14", \*D 14" H 13", W 13.5", D 11.3" H 14.5", W 13.5, D 11.3" 190 Lbs. H 3.5", W 11.3" \*Add 2" for handle & dial



Outside



Inside Top Inside Bottom Weight Deposit

H 33", W 21", \*D 21" H 12.5", W 20.5", D 17.5" H 12.5", W 20.5", D 17.5" 355 Lbs. H 6", W 18.5"





13

## CASH DEPOSITORY SAFES

Outside

Inside

Weight

Deposit



Outside Inside (Top) Inside (Bottom) Weight Deposit

## H 30", W 20", \*D 16" H 11", W 19.5", D 12.5" H 12", W 19.5", D 12.5" 258 Lbs. H 4.25", W 17.25" \*Add 2" for handle & dial lock

\$1799.99

FL 3020



RL 2818



<u>RH 2818</u>

Outside Inside Shelf Weight Deposit

H 28", W 18", \*D 20" H 27.5", W 17.25", D 16.5" 1 (Adjustable) 242 Lbs. H 4.5", W 15" \*Add 2" for handle & dial lock Rear Load Safe

Outside Inside Weight Deposit H 28", W 18", \*D 20" H 19", W 17.25", D 16.5" 203 Lbs. H 5.5", W 10.5" \*Add 4" for rotary hopper handle

\$1699.99

Back



\$1899.99

Front





#### RH 2012

\$889.99

H 21", W 13", \*D 14.25" H 14", W 12.5", D 10.5" 134 Lbs. H 4.3", W 9.5" \*Add 4" for rotary hopper handle Top Loading Safes

## **B-Rated SAFES**



- 1/2" thick A36 solid steel plate door, recessed for maximum protection Formed "B" rate steel plate body Bolt-down holes ٠
- •
- •

Narcotic	Boit-down holes	B 3521			<u>UC 0810</u>
Outside Inside Weight Slot/Tray	H 35.3", W 22.3", *D 22" H 35", W 21.5", D 20.8" 418 Lbs. 4		Outside Inside Weight	H 8", W 10", *D 12" H 7.5", W 9.5", D 10" 45 Lbs.	\$379.99
	*Add 2" for handle	and dial lock	*Add 2" for har	ndle and dial lock	
		\$2499.99 *Equipped with			
- •		Pull out trays	G		
			*Comes with B	Brawn Dial	<u>B 1414</u>
Outside Inside Weight Shelf	H 30.5", W 19.6", *D 18.6" H 30", W 19", D 15.5" 286 Lbs. 2	<u>B 3018</u>	Outside Inside Weight *Add 2" for han	H 14", W 14", *D 14" H 13.5", W 13.5", D 11.5" 88 Lbs. dle and dial lock	\$799.99
Shell	Add 2" for handle and dia	al lock			
-	B	\$1499.99		6	
	9				<u>B 1220</u>
L		<u>B 4019</u>	Outside Inside	H 12", W 20.5", *D 20" H 11.5", W 20", D 16.5"	\$849.99
Outside Inside Weight Shelf	H 40", W 19", *D 22" H 39.5", W 18.5", D 21" 357 Lbs. 4		Weight	123 Lbs. Indle and dial lock	
	*Add 2" for handle	and dial lock			
	-	\$1999.99			ec -
		φ1555.55			
					<u>B 2020</u>
			Outside Inside	H 20.5", W 20.5", *D 20" H 20", W 19.6", D 17"	\$1249.99
0.1.11		<u>B 5028</u>	Weight Shelf	215 Lbs.	
Outside Inside Weight Shelf	H 50", W 28", *D 31.5" H 49.5", W 27.5", D 30." 723 Lbs. 4		"Add 2" for hai	ndle and dial lock	
	*Add 2" for handle	and dial lock			B
		<b>\$2899.99</b> 1	5		



## **BRAWN UL TL-30 SAFES**



- UL TL-30 Certified
- 2 Hour Fire Resistant
- 1.5" Steel Bolts
- 1/2" Ballistic steel hard plate inside the door protecting the locks
- Additional 1/2" ballistic steel plate inside the door
- UL certified Group 2M manipulation resistant combination lock with spy proof dial (other lock options available)
- Full composite construction comprised of the highest quality barrier material enclosed within heavy steel plates
- Sophisticated glass relock system activates massive relockers when attacked
- Heavy plate steel frame
- High quality adjustable hinges
- Custom interiors available



#### Massive steel reinforced door and body





We'll put our TL-30's up against any competitors!

Type Single Door	Price	Outsi	i <b>de Dime</b> In.	nsions	s Inside Dimensions In.			N.W. Ibs.	G.W. Ibs.	Volume Inside L	<b>Bolts</b> Left & Right	Bolts Top & Bottom
		Н	W	D	Н	W	D					
FT-76	\$4,899.99	30.1	23.11	26.42	25	17.99	15.98	1193	1233	118	4	2
FT-80	\$5,399.99	32	31.1	29.53	26.4	26	19.1	1591	1635	214	6	4
FT-100	\$6,099.99	39.3	31.1	29.53	34.3	26	19.75	1919	1946	278	6	4
FT-120	\$7,099.99	47	31.1	29.53	42.1	26	19.1	2238	2286	343	8	4
FT-140	\$7,799.99	55	31.1	29.53	50	26	19.5	2623	2679	407	10	4
FT-160	\$9,399.99	63	35.5	31.5	58	30.1	21.5	3327	3386	606	12	4
FT-180	\$10,399.99	71	35.4	31.5	66	30.3	21.1	3696	3760	688	12	4
FT-200	\$12,599.99	79	41.73	36.6	73.6	36.6	26.2	4964	5039	1157	14	4

## UNDER COUNTER





## WALL SAFES



- Designed to fit between the wall studs .
- Constructed of heavy gauge steel plate

#### <u>WS-7</u>

\$559.99

Quality Securam electronic lock WS-7E •

- LaGard dial combination WS-7C 1/4" Solid steel door
- •
- Handle operated bolt work .
- Solid steel bolt • •
- Two removable shelves

Outside Inside Weight

H 17.6", W 16.5", D 6" H 15.2", W 14", D 3.75" 40 Lbs.





#### SFW-52EN-4

- \$249.99 Electronic lock with digital keypad •
- •
- Manual override key Uses 4 AA batteries with low battery warning signal Predrilled holes with mounting bolts ٠
- •
- 4" deep for SFW-52EN-4 & 6" deep for SFW-52EN-6 •
- Outside Inside Weight Shelf

H 20.7", W 13.8", D 3.7" H 20.3", W 13.4", D 3.4" 38 Lbs. 2





#### SFW-52EN-6

#### \$279.99

Outside Inside Weight Shelf

H 20.7", W 13.8", D 6" H 20.3", W 13.4", D 4" 42 Lbs. 2





## CASH DRAWERS / CASH BOXES



Duckhutten and Kaul ask		Kaulaak	MIZ 400
Pushbutton and Key Lock	<u>MK-410M</u>	<u>Key Lock</u>	<u>MK-480</u>
	\$159.00		\$189.00
<ul> <li>3-position lock :locked, manual open and e online</li> <li>4-Bill with Metal wire grips, &amp; 8 Adjustable C</li> <li>Thick gauge cold rolled steel &amp; SECC</li> <li>Textured hybrid powder coat</li> <li>Polyurethane for smooth operation</li> <li>Outside H 4", W 16.13", D 16.65" Weight 17.2Lbs.</li> </ul>	oin Slots	<ul> <li>Electronica to sale rece</li> <li>Solenoid w</li> <li>5 drawers f</li> <li>4-function I</li> </ul>	
		Manual Open	On-Line On-Line Cosed/Opene Drawer must be opened then locked and key removed.

## **IN-FLOOR SAFES**



B 1500C / 1500E

## **Common Features**


- Door constructed of 1/2" thick A36 steel plate •
- An additional independent spring-loaded relocking device, activated by a punching attack for models B-1500 and above
- Body- "B" rate construction with large storage capacity and flush cover plate for total concealment under a carpet
- 1/4" exterior bottom flange and powder coat
- UL group II 3-wheel combination lock

Dial / Digital Lock

FS-1014C / 1014E \$689.99

Outside	A 14.84", B 9.57 , C 10.06"
Inside	A 9.7", B 9", C 9.3"
Weight	48.4 Lbs.

#### Supplied with S+G combination or Securam electronic



Dial / Digital Lock		FS-1014S
		\$699.99
Outside Inside	A 14.84", B 9.57, C 10.06" A 7.7", B 8.75", C 9.3"	
Weight Deposit	48.4 Lbs. H 0.5", W 4.5"	

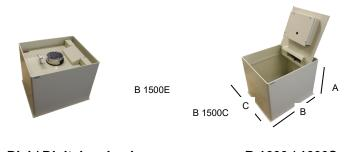
#### Dial / Digital Lock

Outside Inside Weight

A 12.75", B 14.6", C 12.7" A 8", B 13.5", C 11.5" 95 Lbs.

\$799.99

#### Supplied with S&G combination or Securam electronic



#### Dial / Digital Lock B 1600 / 1600S A16.4", B 12.8", C 14.6" Outside \$899.99 A 11.3", B 11.5", C 13.25" Inside Weight 105 Lbs. Deposit H 0.5", W 5.5"

#### Supplied with S+G combination or Securam electronic



#### Supplied with S&G combination or Securam electronic





## HOTEL SAFES



- 3 Level Management Owner Key, Master Key, User Code
- External Power Backup 9v battery for emergency power supply when internal batteries are low
- Buzzer alarms for 60 seconds after 3 failed attempts to open the safe
- Illuminated keypad
- Black powder coat finish

High Security mechanical key override and e-key override

Override key and e-keys sold separately



Digital Lo	ck w/Audit	<u> 3001D-1GL</u>	
Outside Inside Weight	H 6.6" W 11.8" D 10.6" H 6.5" W 11.7" D 8.4" 14 Lbs.	\$249.99	
Digital Lo	ock w/Audit	3001D-3GL	
Outside Inside Weight	H 8.6" W 17" D 14" H 8.5" W 16.8" D 11.5" 28 Lbs.	\$269.99	

#### Additional Safe Options:

- Internal Power Outlet Internal power outlet mounted in the door for easy charging.
- Internal LED Lamp Internal LED lamp activates automatically after the safe door is opened.



## SECURITY SAFES



SFT-25ED / 25EDM

\$159.99

## **ED Series Common Features**

- Inside battery lock with illuminated LCD display •
- Easy to program 3-8 digit access code •
- 4-Pre-drilled mounting holes w/mounting bolts
- Attractive powder coated dark grey paint •
- Override key

#### **Cross Key Lock**

SFT-22K \$95.99

#### Powder coated steel construction •

Predrilled mounting holes with mounting bolts

Supplied with 3 cross style keys • H 6.5", W 12.5", D 10" H 6", W 12", D 8" Outside Inside Weight 18 Lbs.



#### **Cross Key Lock**

SFT-25K \$99.99

- Solid steel construction •
- Durable powder coat finish
- Predrilled mounting holes
- Supplied with 3 cross style keys and • mounting bolts

Outside Inside Weight

H 10", W 14", D 10" H 9.6", W 13.6", D 8" 28 Lbs.

**Digital Lock** 

SFT-45EDL \$219.99

Outside Inside	H 10", W 17.7", *D 14.4" H 9.5", W 17.3", D 12.4"
Weight	38 Lbs.
Shelf	1
*Add 1.5" for the	digital lock



Digital Lock	(M	lini Safe) SFT-18ENP
, ,	ogram 3-8 digit code holes w/mounting bolts	\$95.99
• Manual ove Outside Inside Weight	erride key w/2 keys supplied H 7", W 11", D 7" H 6.6", W 10.6", D 5.8" 10 Lbs.	
Digital Lock		SFT-12EBD
<ul> <li>Easy to pro</li> </ul>	ogram 3-8 digit code	\$109.99
<ul> <li>Easy to pro</li> </ul>	atteries & manual override ke	\$109.99
<ul> <li>Easy to pro</li> <li>4 x "AA" b</li> <li>Powder co</li> <li>Can be modered</li> </ul>	atteries & manual override ke ated finish punted in: Cabinets, Drawers,	\$109.99
<ul> <li>Easy to pro</li> <li>4 x "AA" b</li> <li>Powder co</li> </ul>	atteries & manual override ke ated finish punted in: Cabinets, Drawers,	\$109.99

#### **Digital Lock**

Outside Inside Weight Deposit \*Add 1.5" for the digital lock

H 9.8", W 13.8", \*D 9.8 " H 9.4", W 13.4", D 7.9" 22 Lbs. H 0.25", W 6"



#### **Digital Lock**

Outside H 15", W 14", \*D 14.2" H 14.6", W 13.4", D 12.2" Inside 35.6 Lbs. Weight \*Add 1.5" for the digital lock

SFT-36ED

\$209.99



## BRAWN GUN SAFES



EV-5922E

<u>EV-5930E</u> \$2199.99

\$1799.99

- Body & Door constructed from 12-guage steel exterior.
- Over 3/4 inch (.84) of steel between door and lock, including hardplate.
- Body has a total of 2 pieces of 1/2 inch fire board for a total of 1 inch of fire board.
- Door has a total of 3 pieces of 1/2 inch fire board for a total of 1 1/2 inches of fire board.
- Door has fire-activated expanding door seal located on the door-frame on all four sides.
- Door bolts are 1 1/4 inches in diameter and are located on all 4 sides of the door.
- A total of 2 mounting holes sized 7/16 inch in diameter are located in the center of the safe's depth on the right and left sides.
- Dehumidifier access hole is 7/16 inch in diameter and located on the lower right hand corner of the back wall. Note that the fire board is not pre-drilled.
- The interior of the safe, the shelves, and the door back cover are all upholstered.
- Interior shelving are upholstered wood.
- Safe is built to U.L. RSL standards.
- Safe has a manufacturer's certified fire rating of 1 hour at 1200 degrees.

#### \*EV SERIES AVAILABLE IN BLACK, WHITE & RED

#### 16 Rifles

Outside H Inside H Weight 3

H 59", W 22", D 16" H 56.5", W 19.5", D 12.5" 385 Lbs.

\*Add 2 3/4" for handle





#### 24 Rifles

Outside Inside Weight H 59", W 30", D 24" H 56", W 27.25", D 20.25" 575 Lbs.

\*Add 2 3/4" for handle & dial lock

RSC



#### 33 Rifles

Outside Inside Weight H 59", W 39", D 24" H 56.5", W 36.5", D 20.25" 740 Lbs.

\*Add 2 3/4" for handle & dial lock

RSC





EV-5939E

\$2899.99



## BRAWN FB SERIES GUN SAFES



- Door: Fully fire proof insulated, 4 1/3" overall thickness including facial 1/4" steel plate, 1/8" middle steel plate, and 1/8" inner steel plate
- Body: 1/8" steel plate used for both inner and outer steel plates, plus 16 Ga. Reinforcement steel bracket added with 1-1/4" thick fire proof insulated construction
- Interior: Flexible design upholstered inside walls, shelving and door cover panel
- Safe has a manufacturer's certified fire rating of 105 minutes at 350 F

- 1-1/4" dial chrome plated steel locking bolts
- 1-1/4" dial chrome plated dead bolts
- Glass relocking device
- Spring loaded auxiliary relocking
- 1/4" thick drill resistant harden plate (Ball bearing harden plate )
- Side punch attack resistant bolt work and 6 mm thick V shaped harden brackets
- Four recessed bolt down holes with plastic caps



#### **Combination Lock**



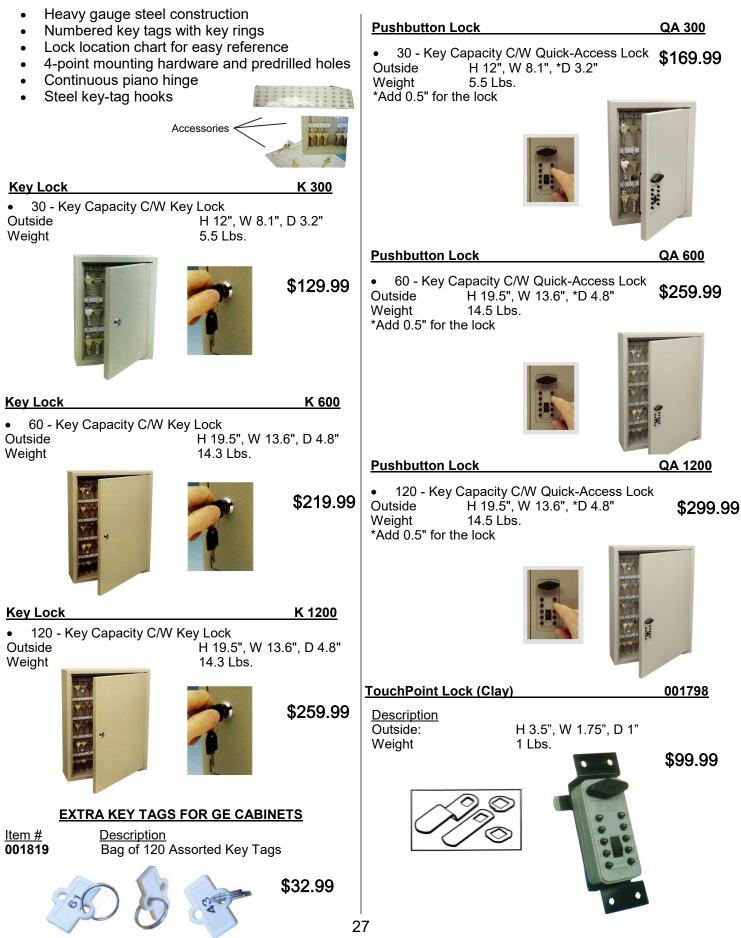


## KC SERIES COMMON FEATURES

- Scratch & corrosion resistant epoxy powder coat paint
- Heavy gauge steel construction
- Anchoring holes & screws for easy installation
- Key control tags









				TH
Push Lid Portable KeySafe	e (Clay) 001000	Push Lid Portable Ke	ySafe (Titanium)	001095
Description Outside: H 5.75", V	V 4.44", D 1.8"	Description Outside: Inside:	H 4.25", W 3.5", D 1 H 2.75", W 1.5", D 1	l.75" l.4"
	\$78.99			\$88.95
KeySafe Original Slimline	00100	4 KeySafe Pro (Black)		001267
Description Outside: H Inside: H	H 3.9", W 2.25", D 1.5" H 2.7", W 1.5", D 0.8"	Description Outside: Inside:	H 4.8", W 3.5", D 2 H 3.75", W 2.25", D	.75" )1.75"
	\$73.99			\$129.99
Clay				
KeySafe Original Permane	ent 001001			
Description Outside: H 4	", W 2.5", D 2" .75", W 1.5", D 1.25"			
SUPPA SUPPA	\$75.99			

## SHELVING



## FB Series

HS-2214 Shelf	\$23.95
HSL-1422 Shelf	\$23.95
FB-2017 Shelf	\$23.95
FB-2221 Shelf	\$24.95
FB-2621 Shelf	\$24.95
FB-3421 Shelf	\$23.95
FB-3421 Glass Shelf	\$49.95
FB-4021 Shelf	\$23.95
FB-4021 Glass Shelf	\$49.95
FB-4525 Shelf	\$28.95

#### **BFB Series**

Shelf 450	\$23.95
Shelf 685	\$26.95
Shelf 845	\$26.95
Shelf 1054	\$34.95

<b>B-Rated Safes</b>		
B-2020 Shelf	\$34.95	
B-3018 Shelf	\$34.95	
B-4019 Shelf	\$34.95	
B-5028 Shelf	\$45.95	

## **Depository Safes**

FL-2714 Shelf	\$ 29.95
FL-2720 Shelf	\$29.95
FL-3016 IC Shelf	\$29.95
FL-4019 IC Shelf	\$29.95
RL-2818 Shelf	\$29.95

## <u>EV Gun Safes</u>

\$14.95
\$29.95
\$39.95

### FBG Gun Safes

FBG Shelf 6022	\$24.95
FBG Shelf 6030	\$29.95
FBG Shelf 6036	\$34.95
FBG Shelf 6636	\$34.95

'1' - HOUR Fire F	Resistant Safes
Shelf 500	\$12.95
Shelf 530	\$12.95

<u>'2' - HOUR Fire</u>	Resistant Safes
Shelf 610	\$26.95
Shelf 670	\$26.95
Shelf 750	\$28.95
Shelf 880	\$28.95
Shelf 1000	\$29.95
Shelf 1200	\$39.95
Shelf 1400	\$39.95
Shelf 1700	\$49.95
Shelf 1750	\$79.95

## CASH BOXES





**BRAWN PADLOCKS** 





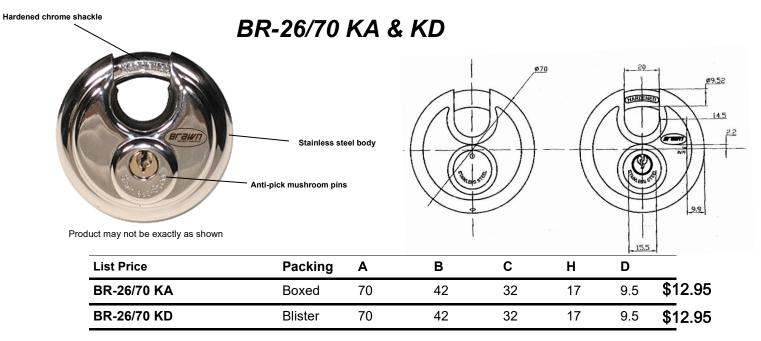


#### • BR Padlock Series come with KD Blistered and KA Boxed

Model #	Α	В	С	Н	D	
BR-30 KD / KA	30	28.5	14	17	4.76	\$8.95
BR-40 KD / KA	40	33	15.8	23	6.35	\$10.95
BR-40 KD-LS / KA-LS	40	33	15.8	40	6.35	\$11.95
BR-50 KD / KA	50	40.5	18.5	30	7.95	\$16.95
BR-50 KD-LS / KA-LS	50	40.5	18.5	50	7.95	\$17.95

## **BRAWN DISC PADLOCKS**





## **BRAWN KEY TAGS**

# SMALL KEY TAGS BRTG-1 Available in: White, Yellow, Purple, Red, Blue, Green and Black .19¢ WHILE STOCKS LAST! LARGE KEY TAGS BRTG-2

Available in: White, Yellow, Purple, Red, Green, Orange and Blue

.32¢



## LED LIGHTS





#### Motion Activated Mode or Manual Mode

- Easily Attaches With Supplied Adhesive Tape
- Easily Installed In Your Safe or If Your Safe Is Located In A Dark Area Such As A Closet

\$24.99



## Key Blanks

#### **BOOIL KEY BLANK**

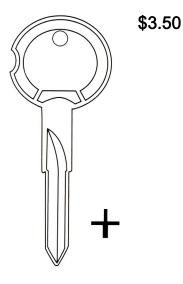
<u>Item #</u> BO-2 Description H.S. Square Head

\$3.00



#### CROSS KEY BLANK

<u>Item #</u> CR01 <u>Description</u> Blank for SFT-25MC, SFT-25K, SFT-22K & HDC-719 Safes



#### KEY CABINET AND CASH BOX KEY BLANKS

KC4	KC-330-60, KC-330- me cabinets are changin	C-145-8, KC-205-30, 120 g to the KC-4 blank C-145-8, KC-205-30, 120
(KG1		Kee Cash Box
<u>ltem #</u> MJ1 MJ2	SAFE DEPOSIT MJ Description MJWA OPERATING MJWA PREPARAT	G KEY
		\$3.50
<u>ltem #</u> <b>PAD-30</b>	BRAWN PADLOCK KE Description Fits 30 mm Padlock	

## SECURAM KEYPADS

## Basic EC-0601A-CH

## SafeLogic - Chrome \$85.99

2 User Codes Manager Code / User Code 6 Digit Code Penalty LockOut after 4 incorrect codes Stainless Steel EntryPad Housing

## EC-0601A-BL-II-CH

## Safelogic Backlit

\$139.99

All the features of the EC-0601A-CH Entry Pad is backlit. Press any button and backlighting activates

## EC-0601A-LO2-CH

## ProLogic L02 - Chrome \$222.99

LCD screen for easy programming :30 user codes Time Delay/ Time Delay Override codes

## EC-0601A-L22-11-CH

ProLogic L22 - Chrome \$479.99

All the features of the L02 Plus 200 Event Date/Time stamped Audit trail

## EC-0601A-L62-11-CH

## ProLogic L62 - Chrome \$749.99

All the features of L22 plus 500 Event Date/Time stamped audit trail Wireless audit \*Software package including wireless link sold separately Auto Daylight savings time



8<sub>RST</sub> 9<sub>UVW</sub> Back+

SecuRam®

Menu/Ok



EFG

3

ора 7

0

4

RS1

8

2

LMN

6

UVW 9

5

7OPQ







# SafeLogic X-TREME

- Electronic and mechanical Access •
- **Dial Combination for Spin Dial Access** •
- Enter code for Digital Access

EL-0601

<u>EL-0701</u>

<u>EL-0801</u>

<u>EL-0901</u>

## **FPC-1808-II-MB**

## Scan Logic Basic

- Supports 3 codes and 5 associated fingerprints per • code for a total of 15 fingerprints
- Uses active RF sensor for fast authentication & reliable service
- Fast 1 second fingerprint access, sensor quickly reads your fingerprint in any position & automatically unlocks
  - 35





\$153.99

\$149.99

\$270.99

41 0

With the second second

0

**SpringBolt** 

**SwingBolt** 

**DeadBolt** 

**StrikeBolt** 

#### Terms and conditions:

- Payment is due within 30 days of invoice date to customers with approved credit 2% will be charged for overdue accounts.
- We accept Visa and Master Card payments "at time orders are processed only".
- All prices are subject to HS Tax.
- All merchandise, F.O.B Richmond warehouse.
- Brawn Security Products Inc. reserves the right to alter the specifications, pricing and withhold shipment to accounts that don't meet our payment terms without prior notice.

#### Damages rules:

- Our products are carefully packed and inspected before shipping.
- Inspect shipment upon receipt. If pieces are missing or in bad condition, note full information on freight bill and delivery receipt.
- If the BUYER gives the carrier a clear receipt for a shipment, the carrier is relieved of further responsibility.
- Open cartons immediately, if something is wrong call carrier and request an inspection, confirm this request in writing. Hold carton and unit for their inspection. This must be done within 15 days of delivery date.
- SELLER will not accept return of merchandise damaged in TRANSIT.



## **WHOLESALE**

Safes, Locks, Key Cabinets, Cash Boxes, Cash Drawers and Key Blanks

#### **CONTACT**

Phone:	604-270-8313
Fax:	604-279-9981
Toll Free:	1-888-887-8212
E-mail:	sales@brawnsecurity.com
	admin@brawnsecurity.com



## WWW.BRAWNSECURITY.COM